GPA and Grading on a Curve

1. Who has the best GPA and who has the worst GPA?

Hannah Miley

Course	Units	Grade
Statistics	5	В
Health	2	С
PE	1	D
Dance	3	А
Psychology	3	F

Course	Units	Grade
Business	3	С
History	3	D
Statistics	5	А
Choir	4	В
PE	1	F

Total Total

Kim Donald

Course	Units	Grade
Marketing	4	Α
Political Science	3	D
Statistics	5	В
History	3	С
Health	2	F

Course	Units	Grade
Business	3	D
Marketing	3	D
Statistics	5	С
Political Science	4	В
PE	1	A

Total Total

2. Who has the best GPA and who has the worst GPA?

Hannah

Course Units Grade 5 Statistics Α С 2 Health PΕ 1 В 3 Dance D 3 Psychology F

Miley

Course	Units	Grade
Business	3	В
History	3	С
Statistics	5	А
Choir	4	В
PE	1	D

Total

Kim

Total

Donald

Course	Units	Grade
Marketing	4	С
Political Science	3	F
Statistics	5	В
History	3	А
Health	2	D

Course	Units	Grade
Business	3	С
Marketing	3	D
Statistics	5	D
Political Science	4	В
PE	1	A

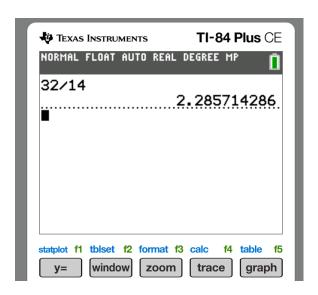
Total Total

Solutions

Hannah

Course	Units	Grade	X	wx
Statistics	5	В	3	15
Health	2	С	2	4
PE	1	D	1	1
Dance	3	А	4	12
Psychology	3	F	0	0

Total 14 32

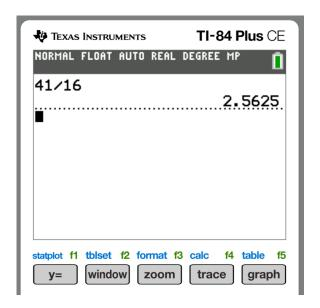


 $\overline{w} \approx 2.29$

Miley

Course	Units	Grade	X	wx
Business	3	С	2	6
History	3	D	1	3
Statistics	5	А	4	20
Choir	4	В	3	12
PE	1	F	0	0

Total 16 41



 $\bar{w} \approx 2.56$

Course	Units	Grade	X	wx
Marketing	4	Α	4	16
Political Science	3	D	1	3
Statistics	5	В	3	15
History	3	С	2	6
Health	2	F	0	0

Total 17 40

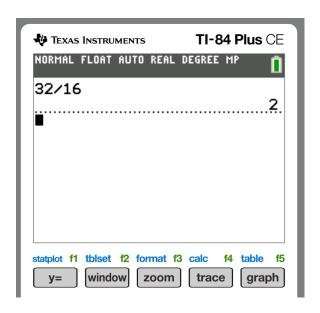
TEXAS INSTRUMENTS NORMAL FLOAT AUTO RE	TI-84 Plus CE
40/17	2.352941176
	at f3 calc f4 table f5 om trace graph

 $\overline{w} \approx 2.35$

Donald

Course	Units	Grade	X	wx
Business	3	D	1	3
Marketing	3	D	1	3
Statistics	5	С	2	10
Political Science	4	В	3	12
PE	1	А	4	4

Total 16 32



 $\overline{w} \approx 2.00$

Miley has the highest G.P.A. and Donald has the lowest.

3. Test 1 Scores are recorded and the mean was 96.2 with a standard deviation of 26.4. Determine the following grades based on the "curve".

Name	Test Score	Curved Grade	Z	Unusual
Hannah	138	В	1.58	N
Miley	150	А	2.04	Υ
Kim	110	С	0.52	N
Donald	36	F	-2.28	Υ
Steve	100	С	0.14	N
Jessica	95	С	-0.05	N
Michael	70	С	-0.99	N

4. Test 1 Scores are recorded and the mean was 92.8 with a standard deviation of 29.6. Determine the following grades based on the "curve".

Name	Test Score	Curved Grade	Z	Unusual
Hannah	142	В	1.66	N
Miley	130	В	1.26	N
Kim	105	С	0.41	N
Donald	16	F	-2.59	Υ
Steve	65	С	-0.94	N
Jessica	54	D	-1.31	N
Michael	78	С	-0.50	N